# William Wilson [Kindalas]'s Guide To:

Making Popup Figurines for Eclipse Phase



#### Credits:

## Making the Popup Figurines


### Steps:

- 1. Collect Materials
  - a. Paper
  - b. Glue
  - c. Tape
  - d. Weights (Pennies)
  - e. Scissors



#### 2. Print out this Document

In Color if possible Pages 4-6 if using special (thicker) paper



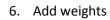
### 3. Cut out the Stands as Follows

Be sure to keep the paper at the top and bottom of the page attached to the images



# 4. Fold them Like This












5. Glue or tape the piece together



7. Play Eclipse Phase



